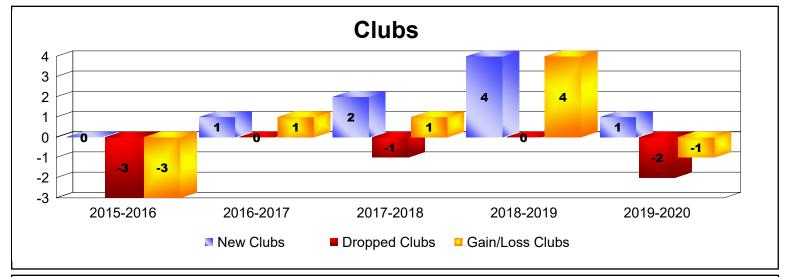
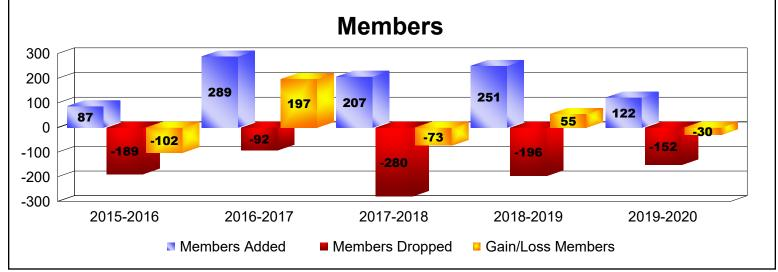
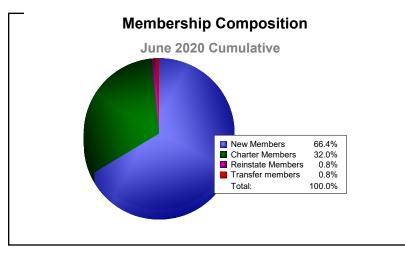
District D 2

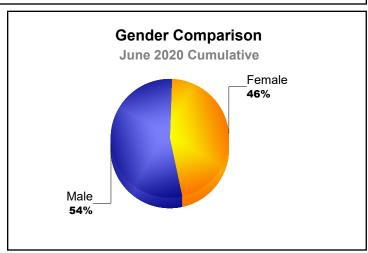
As of June 2020 Cumulative

Year	New Clubs	Dropped Clubs	Gain/ Loss Clubs	New Members	Charter Members	Reinstate Members	Transfer Members	Total Member Added	Total Members Dropped	Gain/ Loss Members
2015-2016	0	-3	-3	57	5	21	4	87	-189	-102
2016-2017	1	0	1	188	82	18	1	289	-92	197
2017-2018	2	-1	1	141	54	6	6	207	-280	-73
2018-2019	4	0	4	128	113	8	2	251	-196	55
2019-2020	1	-2	-1	81	39	1	1	122	-152	-30
Average	2	-1	0	119	59	11	3	191	-182	9









MBR0065 Page 1 of 1 7/7/2020 3:47:33AM